Power Entry Modules with Line Filter https://www.schurter.com /PG06

IEC Appliance Inlet C14 with Filter, Fuseholder 1-pole





Screw-on from front side Type 5200, Fuseholder 1-pole with spare compartment Screw-On Version

Snap-in mounting from front side Type 5200, Fuseholder 1-pole with spare compartment Snap-In Version



See below: **Approvals and Compliances**

Description

- Panel mount :
- Snap-in or screw-on mounting front side
- 3 Functions :
- Appliance Inlet Protection class I , Fuseholder for fuse-links 5 x 20 mm 1-pole, Line filter in standard and medical version
- V-Lock notch standard
- Quick connect terminals 6.3 x 0.8 mm

Unique Selling Proposition

- Ultra-compact design
- Recessed faston connectors
- High quality filter case made of stainless steel
- Highly resistant since potted filter

Characteristics

- All single elements are already wired
- Plug removal necessary for fuse-link replacement
- For applications according IEC/UL 62368-1 we recommend variants with bleed resistor

Standard and Medical Version, IEC 60939-2, UL 60939-3

Other versions on request

Medical Version (M80)

References

Alternative: version without line filter 6200 Alternative: Standard version

Weblinks

pdf data sheet, html datasheet, General Product Information, Approvals, Distributor-Stock-Check, Accessories, Detailed request for product

Technical Data

1 - 10A @ Ta 40 °C / 250 VAC; 50 Hz	Appliance inlet/-outlet	C14 acc. to IEC 60320-1,
1 - 10A @ Ta 40 °C / 250 VAC; 60 Hz		UL 60320-1, CSA C22.2 no. 60320-1
standard < 0.5 mA (250 V / 60 Hz)		(for cold conditions) pin-temperature 70
medical < 5 μA (250 V / 60 Hz)		°C, 10A, Protection Class I
> 1.7 kVDC between L-N	Fuseholder	1-pole, Shocksafe category PC2 acc. to
> 2.7 kVDC between L/N-PE		IEC 60127-6,
Test voltage (2 sec)		for fuse-links 5 x 20mm
-25 °C to 85 °C	Rated Power Acceptance @	5 x 20: 2 W (1 pole)
	Ta 23 °C	
25/085/21 acc. to IEC 60068-1	Power Acceptance @ Ta >	Admissible power acceptance at higher
front side IP40 acc. to IEC 60529	23°C	ambient temperature see derating cur-
Suitable for appliances with protection		Ves
class I acc. to IEC 61140	Line Filter	Standard and Medical Version, IEC
Quick connect terminals 6.3 x 0.8 mm		60939-2, UL 60939-3, CSA C22.2 no.
Screw: max 8 mm		8 Tashridal Dataila
Mounting screw torgue max 0.5 Nm		Technical Details
Snap-in: 0.8mm to 3mm	MIBF	> 2'300'000 h acc. to MIL-HB-217 F
Thermoplastic, black, UL 94V-0		
	$\begin{array}{l} 1 - 10A @ Ta 40 °C / 250 VAC; 60 Hz \\ standard < 0.5 mA (250 V / 60 Hz) \\ medical < 5 \muA (250 V / 60 Hz) \\ > 1.7 kVDC between L-N \\ > 2.7 kVDC between L/N-PE \\ Test voltage (2 sec) \\ -25 °C to 85 °C \\ \hline \end{array}$	1 - 10A @ Ta 40 °C / 250 VAC; 60 Hz standard < 0.5 mA (250 V / 60 Hz)

Approvals and Compliances

Detailed information on product approvals, code requirements, usage instructions and detailed test conditions can be looked up in Details about Approvals

SCHURTER products are designed for use in industrial environments. They have approvals from independent testing bodies according to national and international standards. Products with specific characteristics and requirements such as required in the automotive sector according to IATF 16949, medical technology according to ISO 13485 or in the aerospace industry can be offered exclusively with customer-specific, individual agreements by SCHURTER.

Approvals

The approval mark is used by the testing authorities to certify compliance with the safety requirements placed on electronic products. Approval Reference Type: 5200

Approval Logo	Certificates	Certification Body	Description
10	VDE Approvals	VDE	Certificate Number: 101307
c W us	UL Approvals	UL	UR File Number: E495089
	CQC Approvals	CQC	CQC Certificate Number: CQC18001210262

Product standards

Product standards that are referenced

Organization	Design	Standard	Description	
IEC	Designed according to	IEC 60320-1	Appliance couplers for household and similar general purposes	
IEC	Designed according to	IEC 60939-2	Passive filters for suppressing electromagnetic interference	
IEC	Designed according to	IEC 60127-6	Miniature fuses. Part 6. Fuse-holders for miniature fuse-links	
(YL)	Designed according to	UL 60320-1	Standard for Attachment Plugs and Receptacles	
(YL)	Designed according to	UL 60939-3	Passive filters for suppressing electromagnetic interference	
CSA Group	Designed according to	CSA C22.2 no. 60320-1	General Use Receptacles, Attachment Plugs, and Similar Wiring Devices	
CSA Group	Designed according to	CSA C22.2 no. 8	Electromagnetic interference (EMI) filters	

Application standards

Application standards where the product can be used

• •	•		
Organization	Design	Standard	Description
IEC.	Suitable for applications acc.	IEC/UL 62368-1	Audio/video, information and communication technology equipment - Part 1: Safety requirements
<u>IEC</u>	Suitable for applications acc.	IEC 60601-1	Medical electrical equipment - Part 1: General requirements for basic safety and essential performance
IEC.	Suitable for applications acc.	IEC 60335-1	Safety of electrical appliances for household and similar purposes. Meets the requirements for appliances in unattended use. This includes the enhanced requirements of glow wire tests acc. to IEC 60695-2-11 or -12 & -13.

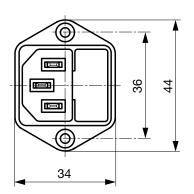
Compliances

The product complies with following Guide Lines

Identification	Details	Initiator	Description
CE	CE declaration of conformity	SCHURTER AG	The CE marking declares that the product complies with the applicable requirements laid down in the harmonisation of Community legislation on its affixing in accordance with EU Regulation 765/2008.
UK CA	UKCA declaration of conformity	SCHURTER AG	The UKCA marking declares that the product complies with the applicable requirements laid down in the British Amendment of Regulation (EC) 765/2008.
ROHS	RoHS	SCHURTER AG	Directive RoHS 2011/65/EU, Amendment (EU) 2015/863
(China RoHS	SCHURTER AG	The law SJ / T 11363-2006 (China RoHS) has been in force since 1 March 2007. It is similar to the EU directive RoHS.
REACH	REACH	SCHURTER AG	On 1 June 2007, Regulation (EC) No 1907/2006 on the Registration, Evaluation, Authorization and Restriction of Chemicals 1 (abbreviated as "REACH") entered into force.
V -Lock		SCHURTER AG	V-Lock system are based on a matching plug-dose combination. The connector is equipped with a notch intended for use with the latching cordset. The cord latching system prevents against accidental removal of the cordset.
00	White Paper Glow wire test	SCHURTER AG	Meets the requirements of IEC 60335-1 for appliances in unattended use. This includes the enhanced requirements of glow wire tests acc. to IEC 60695-2-11 or -12 &-13.
T	Medical Equipment	SCHURTER AG	Suitable for use in medical equipment according to IEC/UL 60601-1 (1 MOOP, 1 MOPP)

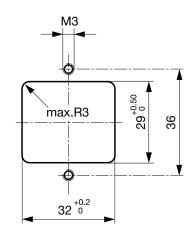
Dimension [mm]

Screw-on mounting type 5200

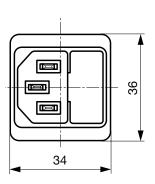


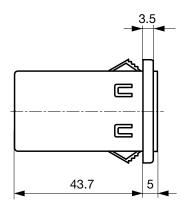
43.7 5

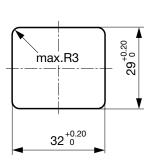
2.5



Snap-in mounting type 5200



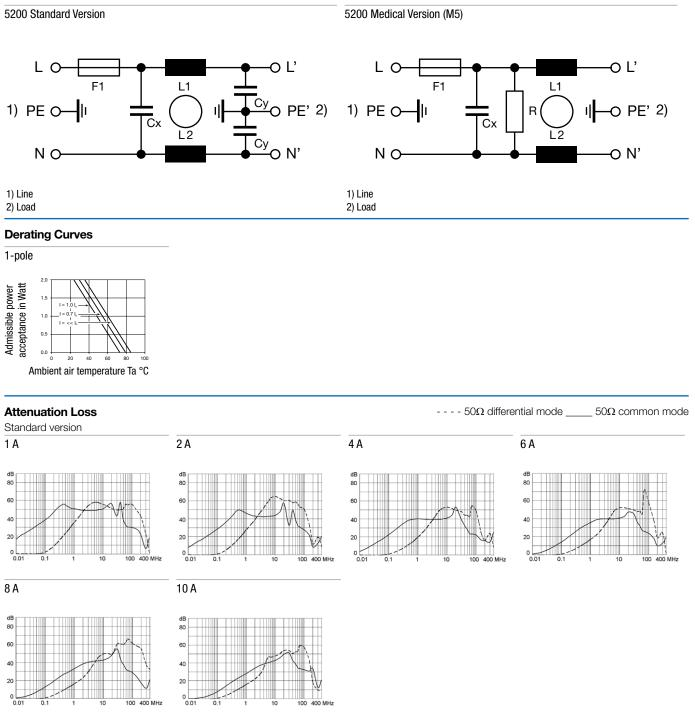




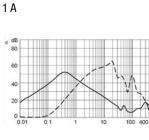
Technical Data of Filter-Components

R [M	Capacitance CY [nF]	Capacitance CX [nF]	Inductances L [mH]	Filter-Type	Rated Current [A]
	2.2	47	2 x 11	Standard version	1
	2.2	47	2 x 4	Standard version	2
	2.2	47	2 x 1.6	Standard version	4
	2.2	47	2 x 0.7	Standard version	6
	2.2	47	2 x 0.6	Standard version	8
	2.2	47	2 x 0.4	Standard version	10
	-	47	2 x 11	Medical Version (M5)	1
	-	47	2 x 4	Medical Version (M5)	2
	-	47	2 x 1.6	Medical Version (M5)	4
	-	47	2 x 0.7	Medical Version (M5)	6
	-	47	2 x 0.6	Medical Version (M5)	8
	-	47	2 x 0.4	Medical Version (M5)	10

Diagrams



Medical version (M5)





dB 80

60

40

20



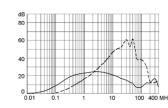
2 A

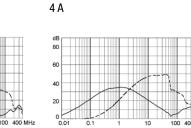
dB 80

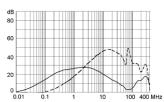
60

40

20







6 A

Variants

Rated Current [A]	Filter-Type	Panel mounting	Fuseholder	Order Number
1	Standard version	Snap-in	1-pole	5200.0143.1
2	Standard version	Snap-in	1-pole	5200.0243.1
4	Standard version	Snap-in	1-pole	5200.0443.1
6	Standard version	Snap-in	1-pole	5200.0643.1
8	Standard version	Snap-in	1-pole	5200.0843.1
10	Standard version	Snap-in	1-pole	5200.1043.1
1	Standard version	Screw	1-pole	5200.0123.1
2	Standard version	Screw	1-pole	5200.0223.1
4	Standard version	Screw	1-pole	5200.0423.1
6	Standard version	Screw	1-pole	5200.0623.1
8	Standard version	Screw	1-pole	5200.0823.1
10	Standard version	Screw	1-pole	5200.1023.1
1	Medical Version (M5)	Snap-in	1-pole	5200.0143.3
2	Medical Version (M5)	Snap-in	1-pole	5200.0243.3
4	Medical Version (M5)	Snap-in	1-pole	5200.0443.3
6	Medical Version (M5)	Snap-in	1-pole	5200.0643.3
8	Medical Version (M5)	Snap-in	1-pole	5200.0843.3
10	Medical Version (M5)	Snap-in	1-pole	5200.1043.3
1	Medical Version (M5)	Screw	1-pole	5200.0123.3
2	Medical Version (M5)	Screw	1-pole	5200.0223.3
4	Medical Version (M5)	Screw	1-pole	5200.0423.3
6	Medical Version (M5)	Screw	1-pole	5200.0623.3
8	Medical Version (M5)	Screw	1-pole	5200.0823.3
10	Medical Version (M5)	Screw	1-pole	5200.1023.3

Availability for all products can be searched real-time: https://www.schurter.com/en/info-center/support-tools/stock-check-distributors

Packaging unit

10 Pcs

5200

Accessories



RC320

Description

Rear Cover for Power Entry Module



Cord_retaining_kits Cord retaining strain relief

Countersunk, B

4700.0002

4783

Mating Outlets/Connectors

Category / Description

Appliance Outlet Overview complete



4787, Mounting: Screw-on mounting, Appliance Outlet: IEC Solder terminals, 10 A, Suitable for appliances with protection class I4787IEC Appliance Outlet F or H, Screw-on Mounting, Front Side, Solder, PCB or Quick-connect Terminal5091

Connector Overview complete

	and the second s
1	
1	

4782 Mounting: Power Cord, 3 x 1 mm² / 3 x 18 AWG, Cable, Connector: IEC C13	4782
4785 Mounting: Power Cord, 3 x 1 mm ² / 3 x 18 AWG, Cable, Connector: IEC C13	4785
4300-06 Mounting: Power Cord, 3 x 1 mm ² / 3 x 18 AWG, Cable, Connector: IEC C13	4300-06
4781 Mounting: Power Cord, Cable, Connector: IEC C15	4781
4784 Mounting: Power Cord, 3 x 1 mm ² / 3 x 18 AWG, Cable, Connector: IEC C15	4784

Mating Outlets/Connectors shuttered



Connector Overview complete

4783 Mounting: Power Cord, 3 x 1 mm² / 3 x 18 AWG, Cable, Connector: IEC C13

02.04.2025