IEC Appliance Outlet J, Snap-in Mounting, Front Side, IDC Terminal, integrated Light Pipe, Color Coding

Arrangement "cross", grey

(wires cross to pin axis)







Arrangement "cross", black (wires cross to pin axis)

Arrangement "along", white (wires along to pin axis)

Order required accessories separately

type J
70° C

Description

- Panel mount :
- Snap-in version , front side
- Connector , Pin temperature 70 °C , Protection class I
- Wire gauge 10AWG/6.0mm², 12AWG/4.0mm², 2.5mm²
- Light Pipe as an accessory, has to be ordered seperately
- Live contact as PCB terminal
- Protection cover can be used as wire press
- IDC terminals acc. to IEC 60998-2-3 for solid wires

Unique Selling Proposition

- Reduces labor costs
- Allows wiring of multiple terminals at once
- Light pipe for status indication
- Cord retention systems of V-Lock, P-Lock and TwyLock supported

See below: Approvals and Compliances

Other versions on request

- Other panel thickness
- Live contact also available as IDC, solder or quick connect terminal
 Samples available in grey and white
 - Samples available in gi

References

Alternative: version for 10 A (15 A) 6610-5; 4710 Alternative: version without light pipe Last order date: 30.03.2025 Last delivery date: 30.06.2025

Weblinks

pdf data sheet, html datasheet, General Product Information, Approvals, Distributor-Stock-Check, Accessories, Mounting instruction, Detailed request for product, Landing Page, Video

The integration of light pipes in the appliance outlet provides status indication in smart PDUs. See PDU Landing Page for more information. Power Distribution Units

Technical Data

lecilitai Data			
Ratings IEC	16A / 250VAC; 50Hz	Appliance inlet/-outlet	type J acc. to IEC 60320-3
Ratings UL/CSA	20A / 250VAC; 60Hz		UL 60320-1, CSA C22.2 no. 60320-1
Dielectric Strength	> 2.5kVAC between L-N		(for cold conditions) pin-temperature 70 °C, Protection Class I
_	> 1.5 kVAC between L/N-PE (1 min/50 Hz)	-	C, FILIECTION Class I
Allowable Operation Temperature	-25 °C to 70 °C		
Protection against electric shock	Suitable for appliances with protection class I acc. to IEC 61140		
Terminal	IDC terminals		
Panel Thickness S	1/1.2/1.5/2/2.5/3 mm		
Material: Housing	Thermoplastic, UL 94V-0		

Approvals and Compliances

Detailed information on product approvals, code requirements, usage instructions and detailed test conditions can be looked up in Details about Approvals

SCHURTER products are designed for use in industrial environments. They have approvals from independent testing bodies according to national and international standards. Products with specific characteristics and requirements such as required in the automotive sector according to IATF 16949, medical technology according to ISO 13485 or in the aerospace industry can be offered exclusively with customer-specific, individual agreements by SCHURTER.

4710-5

Approvals

The approval mark is used by the testing authorities to certify compliance with the safety requirements placed on electronic products. Approval Reference Type: 4710-5

Approval Logo	Certificates	Certification Body	Description	
10	VDE Approvals	VDE	Certificate Number: 40042639	
	UL Approvals	UL	UR File Number: E103791	
	CCC Approvals	CCC	CCC Certificate Number: 2018180204005080	

Product standards

Product standards that are referenced

Organization	Design	Standard	Description
IEC	Designed according to	IEC 60320-1	Appliance couplers for household and similar general purposes
IEC	Designed according to	IEC 60320-3	Appliance couplers for household and similar general purposes
(YL)	Designed according to	UL 60320-1	Standard for Attachment Plugs and Receptacles
GE Group	Designed according to	CSA C22.2 no. 60320-1	General Use Receptacles, Attachment Plugs, and Similar Wiring Devices

Application standards

Application standards where the product can be used

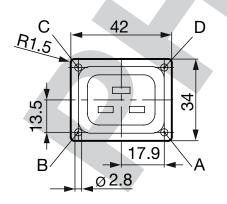
Osmulianses			
IEC.	Suitable for applications acc.	IEC/UL 62368-1	Audio/video, information and communication technology equipment - Part 1: Safety requirements
Organization	Design	Standard	Description
Application standal	ras where the product can be used		

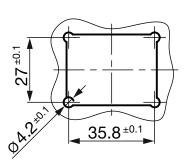
Compliances

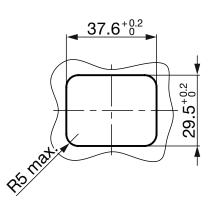
The product complies with following Guide Lines

The product complies	with following Guide Lines		
Identification	Details	Initiator	Description
RoHS	RoHS	SCHURTER AG	Directive RoHS 2011/65/EU, Amendment (EU) 2015/863
(China RoHS	SCHURTER AG	The law SJ / T 11363-2006 (China RoHS) has been in force since 1 March 2007. It is similar to the EU directive RoHS.
Halogen Free 🖼	Halogen Free	SCHURTER AG	SCHURTER strives to offer our customers halogen free products.
REACH	REACH	SCHURTER AG	On 1 June 2007, Regulation (EC) No 1907/2006 on the Registration, Evaluation, Authorization and Restriction of Chemicals 1 (abbreviated as "REACH") entered into force.
√ -Lock		SCHURTER AG	V-Lock system are based on a matching plug-dose combination. The connector is equipped with a notch intended for use with the latching cordset. The cord latching system prevents against accidental removal of the cordset.

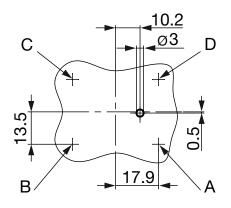
Dimensions [mm]

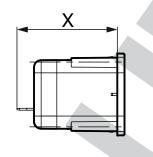






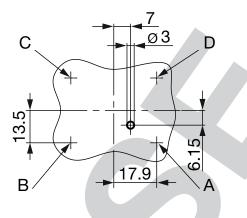
Version "along" (wires along to pin axis)

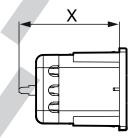




Length X in mm Solder terminal: 44.1 Qick-connect terminal: 43.7 PCB terminal: 41.8

Version "cross" (wires cross to pin axis)

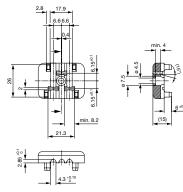


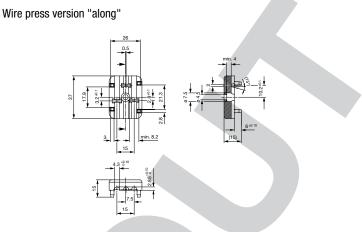


Length X in mm Solder terminal: 41.7 Qick-connect terminal: 43.7 PCB terminal: 41.8

Assembly Instructions

Wire press version "cross"





Please see the mounting instructions for a more dataied description of the assembly. Mounting instruction
 You can find the CAD files for wire press tools in the downloads. CAD-Drawings

Variants

Alignment 1)	Terminal type live contact	Conductor cross section	Panel Thick- ness s [mm]	Light Pipe Position - A	Light Pipe Position - B	Light Pipe Position - C	Light Pipe Position - D	Color	Order Number
along	PCB terminals	2.5 mm ²	1.5		•	•		black	3-110-012
along	PCB terminals	4.0 mm² / 12 AWG	1.5		٠	•		black	3-103-026
along	PCB terminals	2.5 mm ²	2.0		٠	٠		black	3-110-013
along	PCB terminals	4.0 mm² / 12 AWG	2.0		٠	•		black	3-110-014
cross	PCB terminals	2.5 mm ²	1.5			•	•	black	3-110-015
cross	PCB terminals	4.0 mm² / 12 AWG	1.5			٠	•	black	3-110-016
cross	PCB terminals	2.5 mm ²	2.0			•	•	black	3-110-020
Cross	PCB terminals	4.0 mm² / 12 AWG	2.0			•	•	black	3-110-021

Availability for all products can be searched real-time: https://www.schurter.com/en/info-center/support-tools/stock-check-distributors

Articles with 2.5 mm² only with ENEC approval. Outer diameter of wire (including insulation) max. 4.5 mm.

50 Pcs

1) The alignment describes whether the wires are along or across to the connector pin axis.

Packaging unit

Required Accessory

Description



Light_Pipe Transparent Plexiglas Light Pipe

Mating Inlets/Plugs

Category / Description



Plug Overview complete

4796, Mounting: Power Cord, Cable, Plug: IEC I	4796
4789, Mounting: Power Cord, Screw, Plug: IEC I	4789

Mating Inlets/Plugs shuttered

Interconnection Cord Overview complete



VAC19KS, Interconnection, V-Lock cord retaining, 2.0 m, Connector IEC C19, H05VV-F3G1.5 / SJT 3x14 AWG, black	3-100-362
VAC19KS, Interconnection, V-Lock cord retaining, 3.0 m, Connector IEC C19, H05VV-F3G1.5 / SJT 3x14 AWG, black	3-100-363
VAC19KS, Interconnection, V-Lock cord retaining, 1.0 m, Connector IEC C19, H05VV-F3G1.5, black	6051.2147
VAC19KS, Interconnection, V-Lock cord retaining, 1.0 m, Connector IEC C19, H05VV-F3G1.5 / SJT 3x14 AWG, black	6051.2197